CONTACT DETAILS

Deployed personnel by M/s SoftTech Engineers Ltd. for implementation, support assistance and operation of Building Plan Approval Management System (BPAMS).

S.No.	Cluster No.	D. ULB Name	Details of Deployed personnel			
1	Cluster 1	Ranchi Municipal Corporation				
2	Cluster 1	Bishrampur Nagar Parishad	1		Name: Rohit Ranjan Srivastava	
3	Cluster 1	Garhwa Nagar Parishad				
4	Cluster 1	Gumla Nagar Parishad	Name: Satish Kumar	Name: Neha Sareen		
5	Cluster 1	Lohardaga Nagar Parishad	Designation: Architect Designation: Draftsman Designation: Implementation Engineer Contact No.: 7541077261 Contact No.: 9031995170 Contact No.: 7209426428	Contact No.: 7209426428		
6	Cluster 1	Medininagar Municipal Corporation	- Contact No.: 7541077201	Contact No. : 3031333170	Contact 110 7203420420	
7	Cluster 1	Ranchi Smart City Corporation Ltd. (RSCCL)				
8	Cluster 1	Simdega Nagar Parishad				
9	Cluster 2	Ranchi Regional Development Authority (RRDA)	Name: <u>Vikash Vaibhav</u>	Name: <u>Radha Minz</u>	man Designation: Implementation Engineer	
10	Cluster 2	Bundu Nagar Panchayat				
11	Cluster 2	Chhattarpur Nagar Panchayat				
12	Cluster 2	Hariharganj Nagar Panchayat				
13	Cluster 2	Hussainabad Nagar Panchayat	Designation: Architect	Designation: Draftsman		
14	Cluster 2	Khunti Nagar Panchayat	Contact No.: 9354534390 Contact No.: 6200695758 Contact No.: 790	Contact No.: 6200695758		
15	Cluster 2	Latehar Nagar Panchayat				
16	Cluster 2	Manjhiaon Nagar Panchayat				
17	Cluster 2	Shri Banshidharnagar Nagar Panchayat				
18	Cluster 3	Adityapur Municipal Corporation				
19	Cluster 3	Chaibasa Nagar Parishad		Name: <u>Khalid Raza</u> Designation: Draftsman Contact No.: 8709342574	Name: <u>Pradeep Kumar</u> Designation : Implementation Engineer Contact No.: 7004956229	
20	Cluster 3	Chakradharpur Nagar Parishad				
21	Cluster 3	Chakuliya Nagar Panchayat	Name: Karamjeet Kaur			
22	Cluster 3	Jamshedpur NAC	Designation: Architect			
23	Cluster 3	Jugsalai Nagar Parishad	Contact No.: 7888789350			
24	Cluster 3	Kapali Nagar Parishad				
25	Cluster 3	Mango Municipal Corporation				
26	Cluster 3	Saraikela Nagar Panchayat				
27	Cluster 4	Hazaribag Municipal Corporation		Name: <u>Pradeep Kumar Mahto</u> Designation: Draftsman Contact No.: 9155667489	Name: <u>Sangharsh Kumar</u> Designation: Implementation Engineer Contact No.: 8340295937	
28	Cluster 4	Chatra Nagar Parishad				
29	Cluster 4	Dhanwar Nagar Panchayat	Name: <u>Vikram Rana</u>			
30	Cluster 4	Domchach Nagar Panchayat	Designation: Architect			
31	Cluster 4	Jhumritilaiya Nagar Parishad	Contact No.: 7061022800			
32	Cluster 4	Koderma Nagar Panchayat				
33	Cluster 4	Phusro Nagar Parishad				
34	Cluster 4	Ramgarh Nagar Parishad				
35	Cluster 5	Dhanbad Municipal Corporation		Name: <u>Sunny Kumar Sharma</u> Designation: Draftsman Contact No.: 8651962987	Name: <u>Gulfam Ahsan</u> Designation: Implementation Engineer Contact No.: 98332262832	
36	Cluster 5	Badakisarai Nagar Panchayat	1			
37	Cluster 5	Chas Municipal Corporation	_			
38	Cluster 5	Chirkunda Nagar Parishad	Designation: Architect I			
39	Cluster 5	Giridih Municipal Corporation				
40	Cluster 5	Jamtara Nagar Panchayat				
41	Cluster 5	Jharkhand Mineral Area Development Authority (JMADA)				
42	Cluster 5	Mihijham Nagar Parishad				
43	Cluster 6	Deoghar Municipal Corporation	Name: <u>Pramod Tuli</u> Designation: Architect Contact No.: 8094666580	Name: <u>Shravan Kumar</u> Designation: Draftsman Contact No.: 6201909990	Name: <u>Devashis Ranjan</u> Designation: Implementation Engineer Contact No.: 7979829990	
44	Cluster 6	Barharwa Nagar Panchayat				
45	Cluster 6	Basukinath Nagar Panchayat				
46	Cluster 6	Dumka Nagar Parishad				
47	Cluster 6	Godda Nagar Parishad				
48	Cluster 6	Madhupur Nagar Parishad				
49	Cluster 6	Mahagama Nagar Panchayat				
50	Cluster 6	Pakur Nagar Parishad				
	CI	Rajmahal Nagar Panchayat				
51	Cluster 6	Inajinana Nagai Fanchayat	_			



State Urban Development Agency, Urban Development & Housing Department, Government of Jharkhand

STATE URBAN DEVELOPMENT AGENCY (SUDA)

User Manual (How to Create and send a Proposal to ULB)

For

DEVELOPMENT & DEPLOYMENT OF BUILDING PLAN APPROVAL MANAGEMENT SYSTEM IN URBAN LOCAL BODIES OF JHARKHAND

For Video Tutorial Click below link

https://youtu.be/wsT5tkdOJFg

SUBMITTED BY:-SOFTTECH ENGINEERS PVT. LTD



BPAMS-Training Manual for SUDA Officials

Table of Contents

Tab	le of Contents	. 2
1.	Introduction	. 3
	LTP Console	
۷.	LII 00H30H0	,

1. Introduction

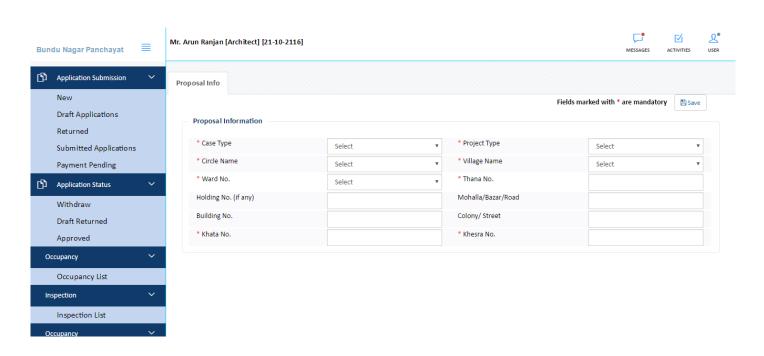
BPAMS is the automation of the approval process, followed for approval of architectural plans. It is an application customized for efficient management and approval of the Architect Proposal for BP. It helps in attaining standardization and hence transparency in the total process of building permission. The complete building approval management system will be a web based system where Architects submit the plans and proposal basic data on line. In built Customized workflow available for approval based on power delegation. The proposal will be finally approved or rejected after different levels of scrutiny.

How to Create an Online MAP and Send to ULB

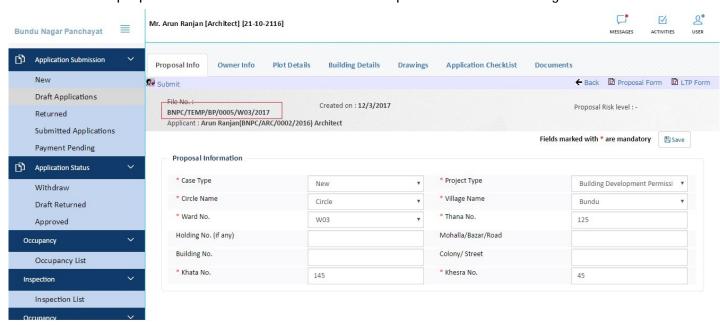
First LTP have to logline into the ULB where he already registered and ID password is approved URL :- http://udhd.jharkhand.gov.in click on the Eservices and then Building plan Approval Management system



After Login Following Screen will Shown

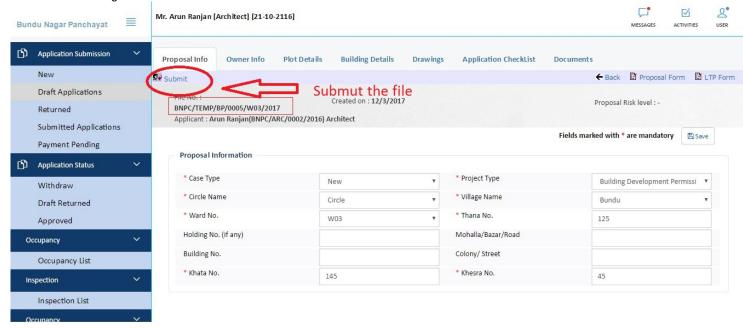


LTP 1st Save a proposal Information this will create a Temp File as shown in the figure



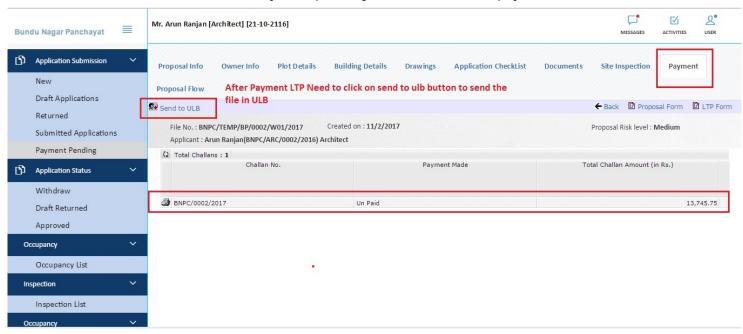
After that LTP Fill all tab attachthe document and submit the file, as shown in the figure

BPAMS-Training Manual for SUDA Officials



Make sure you have attached the Pre dcr Converted drawing file , you can download the predcr tool and manual from the portal

After submit the file, file will come to Payment pending tab and challan for payment will created



LTP have to make 50 % payment on the file after that send to ulb, for payment Ltp have to go logine page and online payment



First Itp able to pay only 50 % payment, after payment go the LTP console, panding payment tab openthe file and click send to ulb button to send the file to ulb