

SCHEDULE FOR DRAINAGE PLAN				
NOTIFICATION	DISCRIPTION			
	INSPECTION CHAMBER			
	RECHARGE PIT			
<b>3</b>	RAIN WATER PIPE			
	OVERFLOW OUTLET FOR RECHARGE PI			
$\longrightarrow \longrightarrow$	OVERFLOW OUTLET FOR SEPTIC TANK			
	SOAK PIT			
	DRAIN PIPELINE LAYOUT			

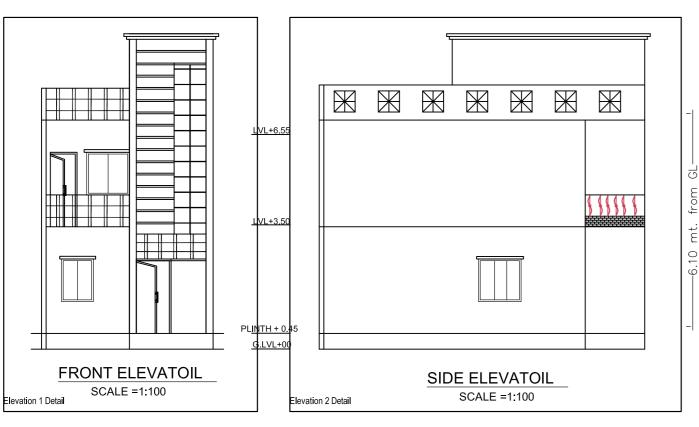
TOILET

BED ROOM

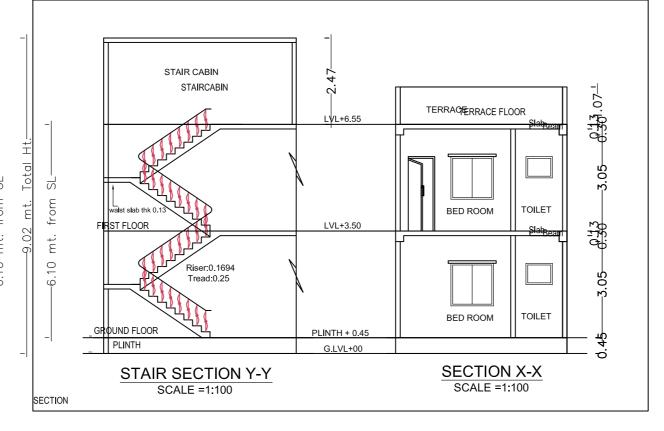
6.10 M WIDE ROAD

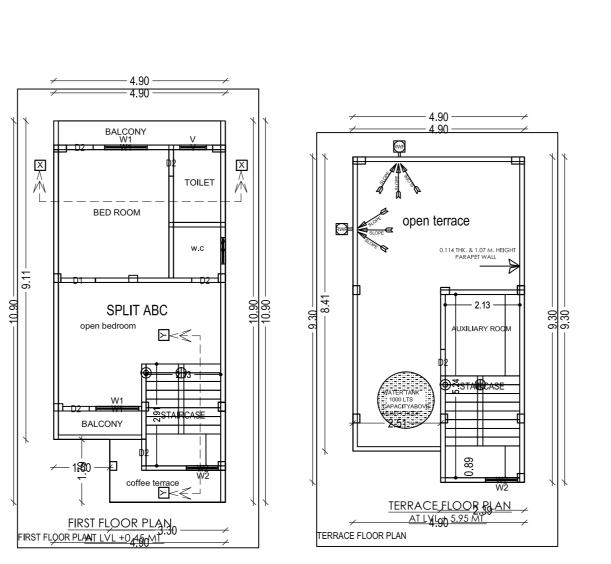
GROUND FLOOR PLAN
GROUND FLOOR PLAN
AT LVL +0.45 MT

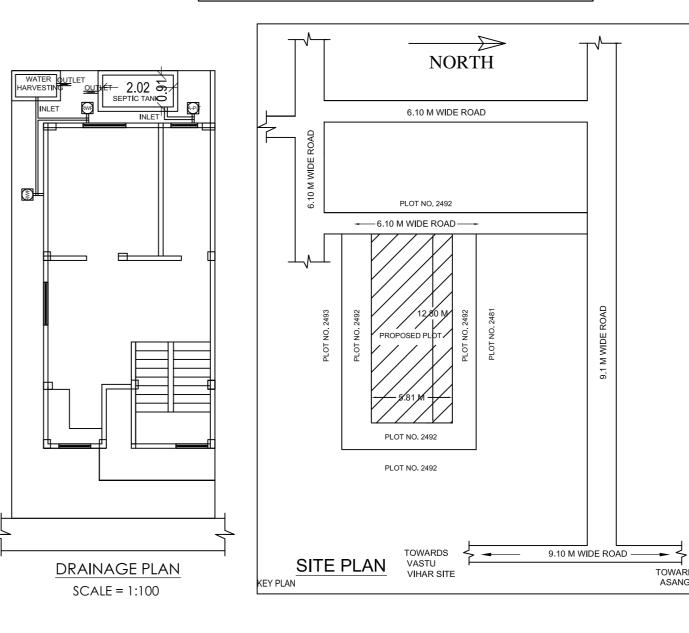
G.L G.L  G.L  G.L  G.L  G.L  G.L  G.L  G
PLAN OF ISOLATED FOOTING
EXT. TOP AS BINDER  ALTERNATE CRANKED  A'  A'  A'  A'  A'  A'  A'  A'  A'  A
SECTION OF COLUMN.
TYPICAL REINFORCEMENT DETAIL  EXTRA TOP  L/4  SECTION OF SLAB AT A-A'  Structure Detail



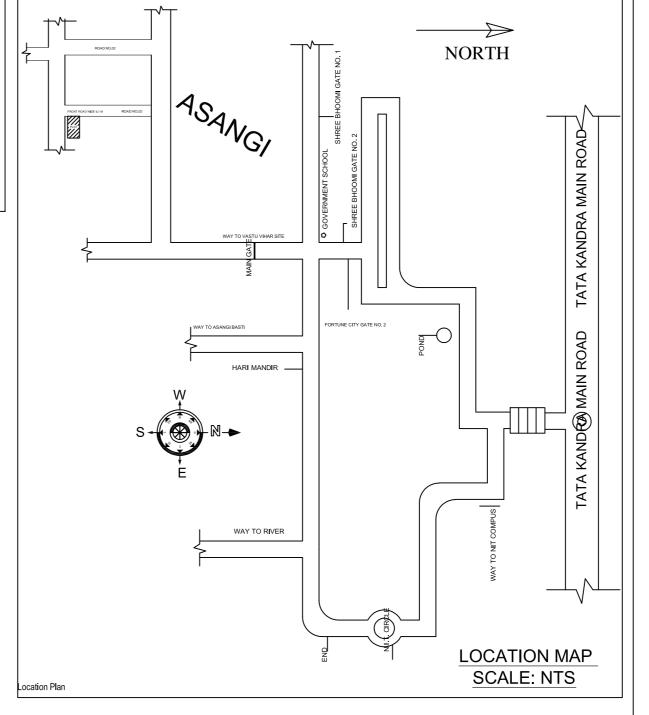
12.800**6**0 0







SCHEDULE OF DOOR & WINDOW					
TYPE	WIDTH	HT.	SILL	DESCRIPTION	
D	1.07	2.13	0	WOODEN FLUSH DOOR	
D1	0.99	2.13	0	WOODEN FLUSH DOOR	
D2	0.76	2.13	0	WOODEN FLUSH DOOR	
W	1.52	1.22	0.91	GLAZED WINDOW	
W1	1.22	1.22	0.91	GLAZED WINDOW	
W2	0.91	1.22	0.91	GLAZED WINDOW	
V	0.76	0.61	1.52	GLAZED VENTILATOR	



COLCULATION FOR WATER TANK

CONSIDERING FOR 15 PERSONS = 15 X 135 = 2025 LTS.

APROVIDED = 5,000 LTS.

COLCULATION FOR SEPTIC TANK

CONSIDERING FOR 15 PERSONS = 15 X0.083 = 1.245 CUM

APROVIDED = 2.78X1.06X1.5 =4.4202 CUM

PROPOSED RESIDENTIAL BUI	ILDING PLAN FOR
--------------------------	-----------------

LAND OWNER	SIGNATURE
MRS. NEETA SINGH	
W/O: MR. PRAMOD PRATAP SINGH	

DETAILS OF PLOT:PLOT NO:-453(OLD), 2492(NEW)
KHATA NO:-234(OLD), 113(NEW)
MOUZA:-ASANGI
WARD NO:-22
THANA NO:-131, P.S:- ADITYAPUR

THANA NO:- 131, P.S:- ADITYAPUR DISTRICT :- SERAIKELA , JHARKHAND CONTENTS :-

\* SITE PLAN

\* GROUND FLOOR PLAN

\* FIRST FLOOR PLAN

\* SECOND FLOOR PLAN

\* DRAINAGE PLAN

\* GROUND COVERAGE

\* CALCULATION

\* F.A.R. CALCULATION

\* SECTION "X-X"

\* SECTION "Y-Y"

\* LOCATION MAP

\* PART MOUZA PLAN

SH. NO

1/1

A(NEETA SINGH)

<del></del> √0.91<del>//</del>

6.10 M WIDE ROAD

KEY PLAN

SCALE:1:100