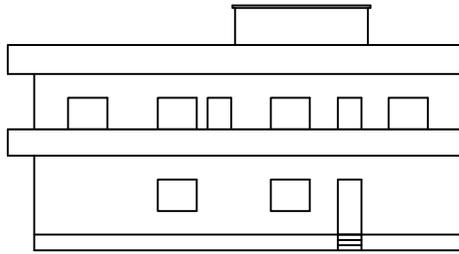
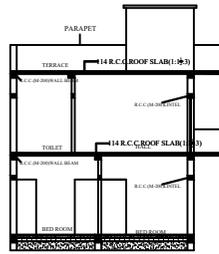


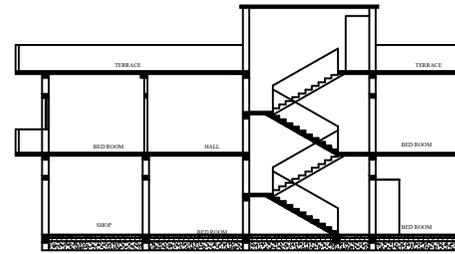
FRONT ELEVATION



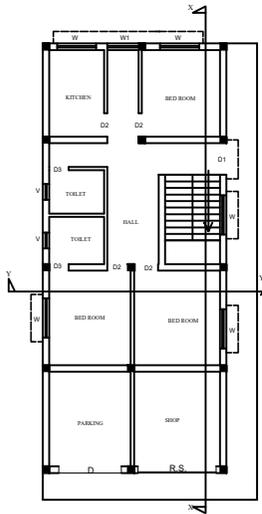
RIGHT SIDE ELEVATION



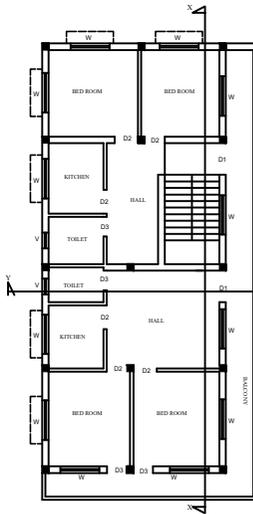
SECTION Y-Y



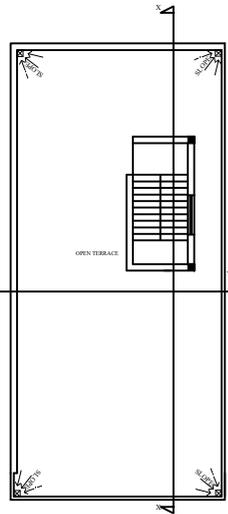
SECTION X-X



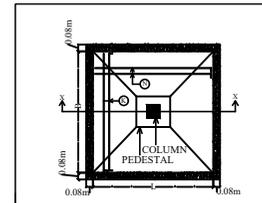
GROUND FLOOR PLAN



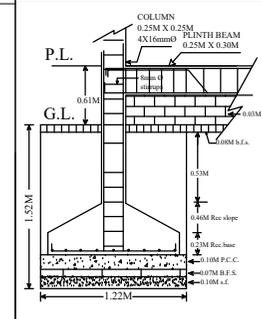
FIRST FLOOR PLAN OF RAMESH SOY



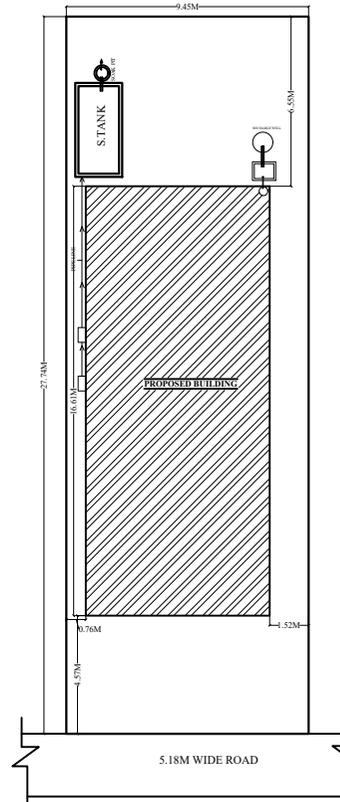
TERRACE PLAN



PLAN OF ISOLATED FOOTING



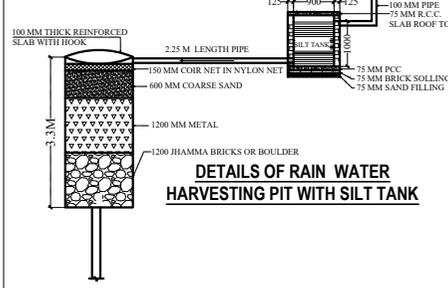
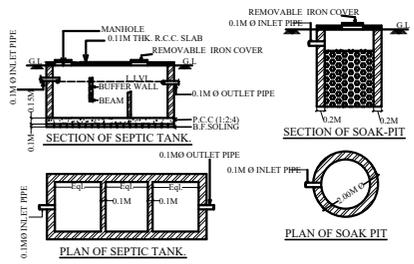
C/S OF FOOTING



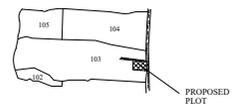
KEY PLAN

SCHEDULE OF OPENINGS

S.NO.	ITEM	DIMENSION	DESCRIPTION
1	D	1.22 X 2.13	Sai wood chauthat & Readymade Flush door
2	D1	1.07 X 2.13	Sai wood chauthat & Readymade Flush door
3	D2	0.91 X 2.13	Sai wood chauthat & Readymade Flush door
4	D3	0.76 X 2.13	Sai wood chauthat & Readymade Flush door
5	W	1.52 X 1.21	Fully glazed window
6	W1	1.21 X 1.21	Fully glazed window
7	W2	0.91 X 1.21	Fully glazed window
8	V	0.61 X 0.61	Ceiling Ventilator



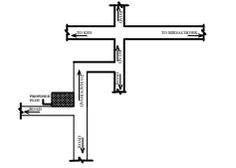
MOUZA PLAN
NOT TO SCALE



N.B :- NEW WORK SITE SHOWN IN [shaded box]

SERAIKELLA MUNICIPALITY
WARD NO:- 04 (GOLD 01)
THANA SERAIKELLA (301)
DIST-SERAIKELLA KHARSAWAN

LOCATION PLAN
NOT TO SCALE



N.B:-NEW WORK SITE SHOWN IN [shaded box]

SERAIKELLA MUNICIPALITY
WARD NO:- 04 (GOLD 01)
THANA SERAIKELLA (301)
DIST-SERAIKELLA KHARSAWAN

SCALE : 1:100 AS MENTIONED IN DRAWINGS

SIGNATURE OF OWNER SIGNATURE OF REGISTERED CONSULTANT NAC SERAIKELLA

SIGNATURE OF ENGINEER NAC SERAIKELLA SIGNATURE OF EXECUTIVE OFFICER NAC SERAIKELLA